Changes in prices of consumer market

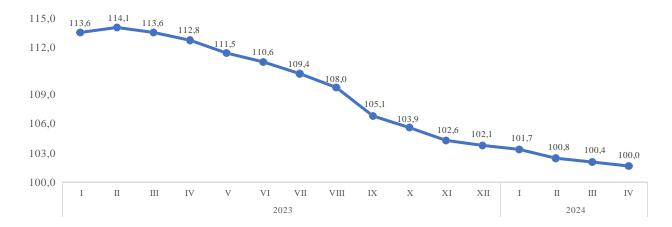
Consumer price index in April 2024 compared to April 2023 became 100,0%, including food products, beverages and tobacco products 98,2%, non-food products 100,9% and paid services provided to population 102,0%.

In April 2024, the consumer price index was 99,9% compared to the previous month, while in January-April was 100,7% compared to the corresponding period of the previous year.

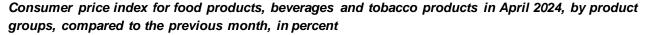
Consumer price index, in percent

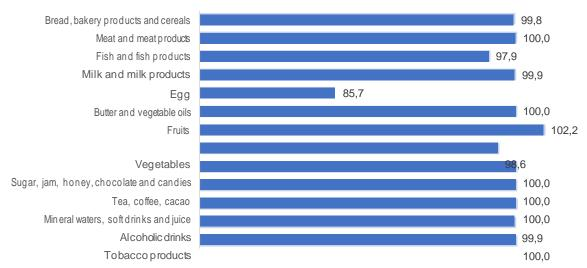
	April 2024		January-April 2024
	Compared to previous month	compared to the corresponding month of the previous year	compared to January-April 2023
Total products and services	99,9	100,0	100,7
food products, beverages and tobacco products	99,6	98,2	99,3
food products	99,6	97,8	98,9
alcoholicdrinks	99,9	101,1	101,7
tobacco products	100,0	108,2	110,8
non-food products	100,1	100,9	101,3
paid services	100,1	102,0	102,4

Consumer price index, compared to the corresponding month of the previous year, in percent



In April 2024, consumer price index for food products, beverages and tobacco products became 99,6% in comparison with the previous month, while in January-April was 99,3% compared to the corresponding period of the previous year.





In April of the current year compared to the previous month, more decreasing was observed in prices of several food products such as manna and buckwheat, pasta, fresh fish, milk, egg, margarine, corn and sunflower oil, walnut, hazelnut, tomato, cucumber, greens, eggplant, potato, while the increasing was mainly noticed in the prices of lemon, banana, apple, pear, kiwi, chestnut, white cabbage, sweet pepper, table beet, garlic. No significant changes were observed in prices of other food products.

In April 2024, consumer price index for non-food products made 100,1% compared to the previous month, while in January-April was 101,3% compared to the corresponding period of the previous year. In April compared to the previous month, more increasing in prices of non-food products was mainly observed in the prices of jewelry products, cement, cut wood. No significant changes were observed in prices of other non-food products.

In April 2024, consumer price index for paid services provided to population was 100,1% compared to the previous month, while in January-April was 102,4% compared to the corresponding period of the previous year. In April compared to the previous month, increasing in prices of paid services provided to population was mainly observed in the prices of international passenger transportation to CIS countries by air transport, vacation tours within the republic, medical, dental, barber and cosmetology services and services of paid preschool educational institutions. No significant changes were observed in prices of other paid services.

Tel: 377-10-70 (22-55)